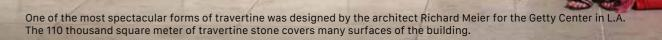


Contents

Filled & Honed	10 - 20
Light Colors	21 - 25
Tumbled	26 - 43
Small Size Pavers - Pool Accessories	45 - 52
Brushed & Chiselled	53 - 61
Vein-Cut & Plank	63 - 70
Marbles & Limestones	71 - 82
Small Size Tiles	83 - 92
Mosaics	93 - 96
Split Face	97 - 101
Mouldings	103 - 104
Borders	105 - 108
Medallions	109 - 113



NATAMAR: A Pioneer in Travertine Production

Founded in Denizli, NATAMAR has dedicated 25 years of experience to producing high-quality travertine stone, taking advantage of its proximity to unique travertine reserves in the area. Responding to customer demands, NATAMAR expanded its offerings to include marble, limestone, and other raw materials from Turkiye, resulting in a diverse product range over time. With a workforce of over 100 employees and a strong commitment to business discipline, reliability, and transparency, NATAMAR collaborates with chains and wholesalers across more than 30 countries worldwide, from the United States to Argentina, from England to Romania, and from Dubai to Japan. NATAMAR boasts both a quarry and two factories, aiming to supply natural stones in various sizes, including Tiles, Pavers, Mosaics, Decorative Pieces, and all Accessories, all while upholding the highest quality and service standards to meet customer expectations.

Factories

PRODUCTION: High Quality, Cost Effectiveness, and Timely Delivery

By harnessing the latest technologies and applying lean production techniques, NATAMAR has optimized its production lines, achieving industry-leading efficiency, quality, and on-time delivery through innovative collaborations with machine manufacturers.

FACTORY#1: Final Production

Yassihuyuk Mh., Sanayi Alani, 56 Sk. No:13, Acipayam, Denizli – Turkiye 20800

Our main factory in Acipayam-Denizli spans 10,000 sqm with an additional 7,000 sqm of concrete-floored space on a 54,000 sqm property. Of the covered areas, 8,000 sqm is designated for production, and 2,000 sqm for warehousing. These expansive facilities enable us to implement efficient production lines.

FACTORY#2: Raw Material Production

Gurleyik Mh. Gurleyik Sk. No:4029, Honaz, Denizli – Turkiye 20330

Located in the Gurleyik-Denizli travertine quarry region, Factory#2 primarily serves as a raw material production facility for Factory#1. Spanning 3,000 sqm with 6 Saw-Cutting Machines and 1 Gang-Saw, it plays a crucial role in our production process.



Environmental Commitment

NATAMAR takes necessary measures to minimize environmental impact in all processes from the production of products to the process of use in the natural stone industry with the sensitivity of protecting the environment.

The principles that we base on within the scope of our environmental policy are as follows.

- To comply with all applicable legislation and obligations in relation to the environment,
- To prevent air, water and soil pollution by minimizing environmental impacts during production.
- Ensuring that our employees and all the individuals and companies we are in contact with have access to environmental awareness.
- By following the developing technology, using the best level of efficiency in our facility, reducing the waste at the source and ensuring maximum recycling,
- Ensuring the most efficient use of natural resources and saving resources as a result of our continuous improvement efforts.
- To continuously improve our environmental performance and to consider environmental impacts in our new investments.

Together with our employees, we are committed to fulfill the requirements of these policies and our environmental responsibilities, and as Management, to ensure their continuity.

Social Responsibility



Determination of Wages and Social Services

Wages and social services are determined in accordance with the basic principles of minimum wage, overtime and social services mandated by the law.

Women's Rights

Women acts as a bridge between women, family and society. As NATAMAR, we are aware of the contribution of the social system to the functioning of women in societies. With this awareness, by positioning the work and work area, we observe positive discrimination based on positions, wages and all social rights.

Prevention of Forced Labor

Employing prisoner, debt allowance or unwilling employee is prohibited. Our employees have the right to terminate their employment contract within a reasonable period of time.

As the management and all employees, NATAMAR emphasizes the priority of social responsibility principles. It strives to manage its activities by targeting the best of its results with its responsibility on the economic, social and environmental impacts that occur.

Ensuring Occupational Health and Safety

We consider human as the most valuable asset in all our activities and we aim to minimize any loss that may occur by creating a safer and healthier working environment. We adopt a priority work system in order to create this environment and ensure its sustainability.

Determination of Working Hours

The working hours are in accordance with the applicable laws and do not exceed 45 hours per week. Overtime is carried out only when the employee is a volunteer, and after 6 consecutive working days the employee is entitled to at least 1 day vacation.



Quarriers

OUR TRAVERTINE QUARRY: The Region's Tightest and Most Solid

Travertine forms through the rapid precipitation of calcium carbonate in the ground at the mouths of hot springs, a unique combination. Our quarry, located in the village of Belevi, just outside Denizli, is home to some of the finest examples of this high-quality formation. Our Travertine quarry is known for its tight and solid structure, resulting in stones with fewer voids, greater strength, and higher quality.



Unique Colors of OUR TRAVERTINE

NATAMAR's Travertine raw material stands out not only in structure but also in color and character compared to other regional materials. We've leveraged these differences to create unique selections, implementing exclusive techniques in the production process to standardize stone quality and color continuity. This differentiation provides NATAMAR and its market partners with a significant advantage.

Technical Properties

Properties Tested	Test Results	Test Method
Petrographic examination	Micrithic Travertine	TS EN 12407
Geometric characteristics of units	Appropriate to related standards	Naked Eye
Flexural strength under concentrated load	12 Mpa	TS EN 12372, TS EN 13161
Strength of pressure	72,2 Mpa	TS EN 1926
Strength of pressure after freezing	65,4 Mpa	TS EN 1926, TS EN 12371
Frost resistance	3.20%	TS EN 12371
Water absorption at atmospheric pressure	1.20%	TS EN 13755
Water absorption by capillary	3,14 g/m2s0,5	TS EN 1925
Sense of touch	No Grooves and corrugations	TS EN 12057
Determination of resistance to ageing by thermal shock	NPD	TS EN 14066
Real and apparent density; and total and open porosity	2,46 g/cm3	TS EN 1936
The breaking load at dowel hole	NPD	TS EN 1469
Fire Resistance	Class A1	96/603/EC

Pendulum Test - (Slip Resistance Test)

Test Standard - TS EN 14231(2004)

Sample	Surface	Slip Resistance Value	Slip Resistance Value
Number	Finishing	(Dry Condition)	(Wet Condition)
#1	Honed / Tumbled	55	45
# 2	Honed / Tumbled	55	46
# 3	Honed / Tumbled	55	46
# 4	Honed / Tumbled	56	45

Slip Resistance Value Guideline - Recommended by the United Kingdom Slip Resistance Group

Slip Resistance Value	Idendification of Slip Potential
< 24	High
25 -35	Medium
>36	Low

Sizes Filled & Honed


SQUARES RECTANGULARS 12"x12"x1/2" 12"x24"x1/2" 12"x18"x1/2" 30.5x30.5x1.2cm 30.5x61x1.2cm 30.5x45.7x1.2cm 16"x24"x1/2" 16"x16"x1/2" 16"x32"x1/2" 40.6x61x1.2cm 40.6x40.6x1.2cm 40.6x81.2x1.2cm 18"x18"x1/2" 18"x36"x1/2" 45.7x45.7x1.2cm 45.7x91.5x1.2cm 24"x36"x1/2" 61x91.5x1.2cm 24"x24"x1/2" 61x61x1.2cm 61x122x1.2cm



Among natural stones, travertine is not only the most attractive and aesthetic one but also renown for being the most leading and durable ancient building structure. Please check Page#11 for Technical Properties.



Hiera Classico Travertine • Cross-Cut, Filled, Honed, Tile



Noce Sebasto - Travertine • Cross-Cut, Filled, Honed, Tile





Laodikeia Flava - Sunset Travertine • Cross-Cut, Filled, Honed, Tile



Latte Tabea Travertine
• Cross-Cut, Filled, Honed, Tile



Nero Salbacos - Country Travertine • Cross-Cut, Filled, Honed, Tile



Terra Crema - Moca Travertine • Cross-Cut, Filled, Honed, Tile



Apollon Gold - Yellow Travertine • Cross-Cut, Filled, Honed, Tile



Silver - Grey Travertine • Cross-Cut, Filled, Honed, Tile



Rustic Travertine • Cross-Cut, Filled, Honed, Tile





Classic L-1 Travertine
• Cross-Cut, Filled, Honed, Tile



Classic L-2 Travertine
• Cross-Cut, Filled, Honed, Tile



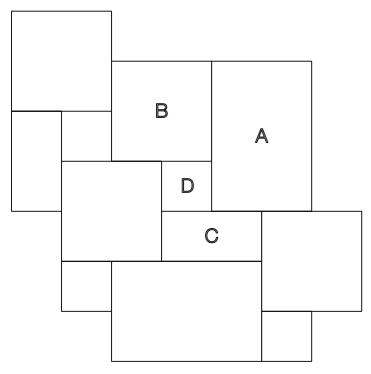
Classic L-3 Travertine
• Cross-Cut, Filled, Honed, Tile



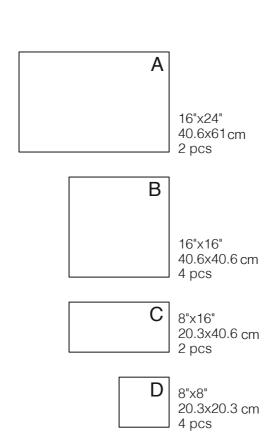
Classic L-COM Travertine • Cross-Cut, Filled, Honed, Tile

Random Pattern

Tumbled




One Pattern is 16 SF -1,48 m2 Recommended grout joint is 6mm (1/4")



Tumbled finishings are available as **Tiles** in 1.2cm -1/2" thick and as **Pavers** in 3cm -1 1/4" thick.





Hiera Classico - Classic Travertine • Cross-Cut, Unfilled, Tumbled, Tile



Noce Sebasto - Travertine • Cross-Cut, Unfilled, Tumbled, Tile



Lycos Cream - Medium Travertine • Cross-Cut, Unfilled, Tumbled, Tile




Latte Tabea Travertine • Cross-Cut, Unfilled, Tumbled, Tile



Laodikeia Flava - Sunset Travertine • Cross-Cut, Unfilled, Tumbled, Brushed, Tile




Varieta Eumania - Country Travertine • Cross-Cut, Unfilled, Tumbled, Tile



Varieta Eumania - Country Travertine • Cross-Cut, Unfilled, Bush Hammered, Tile



Varieta Eumania - Country Travertine
• Cross-Cut, Bush Hammered, Brushed, Tile




Terra Crema - Moca Travertine • Cross-Cut, Unfilled, Tumbled, Tile



Apollon Gold - Yellow Travertine • Cross-Cut, Filled, WireBrushed, Softened Edge, Tile



Silver -Grey Travertine • Cross-Cut, Unfilled, Tumbled, Tile



Rustic Travertine
• Cross-Cut, Unfilled, Tumbled, Tile



Noce Antique Travertine
• Cross-Cut, Unfilled, Tumbled, Tile



Antique Travertine
• Cross-Cut, Unfilled, Tumbled, Tile



Shells Reef Beige Limestone • Tumbled, Tile



NATAMAR takes necessary measures to minimize environmental impact in all processes from the production of products to the process of use in the natural stone industry with the sensitivity of protecting the environment.





Classic - Medium Travertine 6"x12"x1 3/4" - 15.2x30.5x3cm • Cross-Cut, Unfilled, Tumbled, Paver



Noce Travertine 6"x12"x1 3/4" - 15.2x30.5x3cm • Cross-Cut, Unfilled, Tumbled, Paver



Varieta Eumania Travertine 6"x12"x1 3/4" - 15.2x30.5x3cm

• Cross-Cut, Unfilled, Tumbled, Paver




Rustic Travertine 6"x12"x1 3/4" - 15.2x30.5x3cm • Cross-Cut, Unfilled, Tumbled, Paver



Poolcoping, 33x61x3
• Cross-Cut, Unfilled, Tumbled, OneLongSide Fullbullnose



Poolcoping, PCN01-Inner x3cm R=12,7cm, W=33cm • Cross-Cut, Unfilled, Tumbled, InnerSide Fullbullnose





Pool Accessories

Poolcoping, CRV01-Curve x3cm R=115cm, W=33cm • Cross-Cut, Unfilled, Tumbled, InnerSide Fullbullnose



Poolcoping, CRV01-Right x3cm R=115cm, W=33cm Cross-Cut, Unfilled, Tumbled, InnerSide Fullbullnose



Poolcoping, 33x61x3
• Cross-Cut, Unfilled, Brushed, One Long Side StraightEdge&UF/H and Top Beleved



Poolcoping, 33x61x5
• Cross-Cut, Unfilled, Brushed, One Long Side StraightEdge&UF/H and Top Beleved



Poolcoping, 33x61x5
• Cross-Cut, Unfilled, Brushed, OneLongSide Fullbullnose






Hiera Classico - Classic Travertine • Cross-Cut, Unfilled, Brushed, Chiselled Edge, Tile



Noce Sebasto - Travertine
• Cross-Cut, Unfilled, Brushed, Chiselled Edge, Tile



Lycos Cream - Medium Travertine • Cross-Cut, Unfilled, Brushed, Chiselled Edge, Tile

• Pollcoping, Brushed, One Long Side Fullbullnose, 3 Sides Chiselled



Varieta Eumania - County Travertine
• Cross-Cut, Unfilled, Brushed, Chiselled Edge, Tile



Nero Salbacos Travertine
• Cross-Cut, Unfilled, Brushed, Chiselled Edge, Tile



Apollon Gold - Yellow Travertine • Cross-Cut, Filled, Brushed, Chiselled Edge, Tile



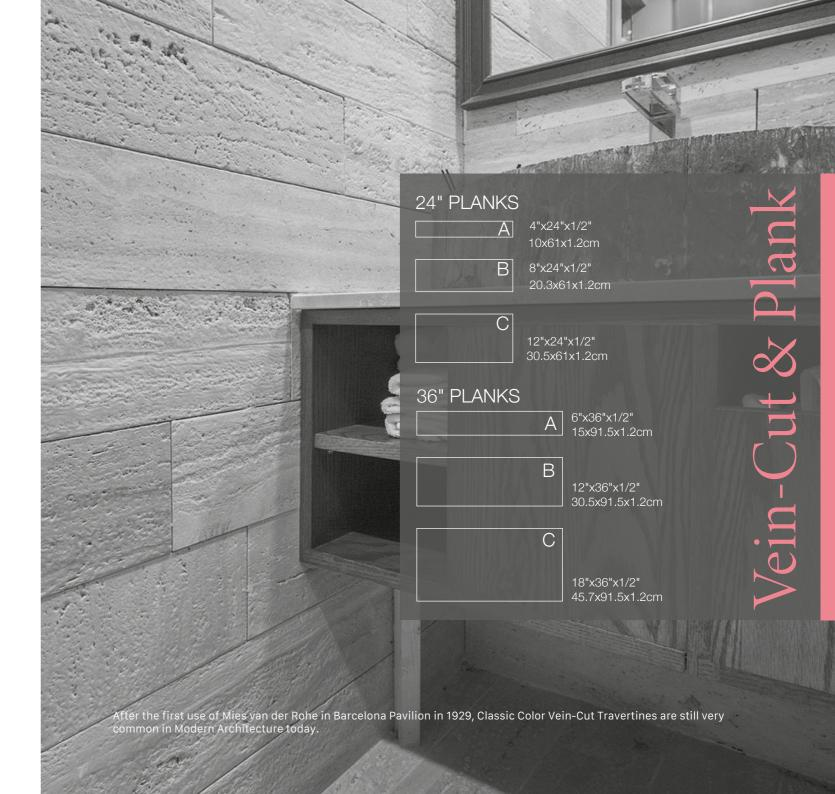
Silver - Grey Travertine • Cross-Cut, Unfilled, Brushed, Chiselled Edge, Tile



Varieta Rustic Travertine
• Cross-Cut, Unfilled, Brushed, Chiselled Edge, Tile



Aware of the fact that success passes through healthy communication, NATAMAR undertakes to keep practices in ties with employees and to maintain good relationships between employees and management and to ensure the continuity of these relationships.





Classic Light Travertine
• Vein-Cut, Filled, Honed, Tile



Noce Travertine
• Vein-Cut, Unfilled, Honed, Tile



Attuda Nubila Travertine
• Vein-Cut, Filled, Honed, Tile



Golden Colossae Travertine

• Vein-Cut, Filled, Honed, Tile



Badlands Travertine
• Vein-Cut, Filled, Honed, Tile



Nero Travertine
• Vein-Cut, Filled, Honed, Tile



Classic Rustic Travertine
• Vein-Cut, Filled, Honed, Tile



Apollon Gold - Scobas Travertine • Cross-Cut, Filled, Honed, Tile



Varieta Eumania - Country Travertine • Cross-Cut, Filled, Honed, Tile



Bianco Carrara - Marble • Polished, Tile

Marbles & Limestones





Hexagon 2"- 4.8cm



Herringbone 1"x3" - 2.3x7.5cm

Bianco Carrara - Marble • Polished, Mosaics



Botticino Rose - Marble • Honed, Tile




• Tumbled 2"x4" - 4.8x4.8cm, Mosaic





• Tumbled 3"x6"x3/8" - 7.6x15x1cm, Tile

Botticino Rose - Marble •Tumbled, Tile



Botticino Rose - Marble • Sandblasted, Tile



Botticino Rose - Marble • Sandblasted, Brushed, Tile

30x60x1.1cm - 2 Pcs 30x30x1.1cm - 2 Pcs 30x40x1.1cm - 1 Pc 30x20x1.1cm - 1 Pc



Tabas Grey - Marble • Sandblasted, Tile




Crema Medusa - Limestone • Sandblasted, Tile



Crema Calissa Limestone • Honed, Tile

Shells Reef Beige Limestone • Honed, Tile






Crema Limra Limestone • Honed, Tile





Classic Travertine
• Cross-Cut, Unfilled, Tumbled, Tile



Noce Travertine
• Cross-Cut, Unfilled, Tumbled, Tile



Silver Travertine • Cross-Cut, Unfilled, Tumbled, Tile



Gold Travertine
• Cross-Cut, Unfilled, Tumbled, Tile




Botticino Marble • Tumbled, Tile



Bianco Carrara Marble • Polished, Tile




Latte Tabea Travertine • Cross-Cut, Filled, Honed, Tile




Myra Limestone • Tumbled, Tile



Afyon Gray Marble • Tumbled, Tile











• 2"x2" - 4.8x4.8cm



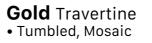
• 2"x4" - 4.8x10cm

Noce Travertine • Tumbled, Mosaic



• 2"x2" - 4.8x4.8cm







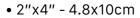
• 2"x2" - 4.8x4.8cm



• 2"x4" - 4.8x10cm

Silver Travertine • Tumbled, Mosaic







• 2"x4" - 4.8x10cm

Botticino Marble • Tumbled, Mosaic



• 2"x4" - 4.8x10cm



• 2"x4" - 4.8x10cm

Latte Travertine • Filled, Honed, Mosaic





Classic Travertine Split Face, Tile



Silver - Grey Travertine Split Face, Tile



Noce Travertine Split Face, Tile



Gold - Yellow Travertine Split Face, Tile



Rustic Travertine Split Face, Tile



Scobas Travertine Split Face, Tile




CL/NO/GO Mixed Travertine Split Face, Tile



Silver Travertine with **White** Marble Split Face, Tile



Shells Reef Limestone Split Face, Tile



White Marble Split Face, Tile



Botticino Rose Marble Split Face, Tile



Black Marble Split Face, Tile




Lilac Marble Split Face, Tile



Marine Mix Marble Split Face, Tile

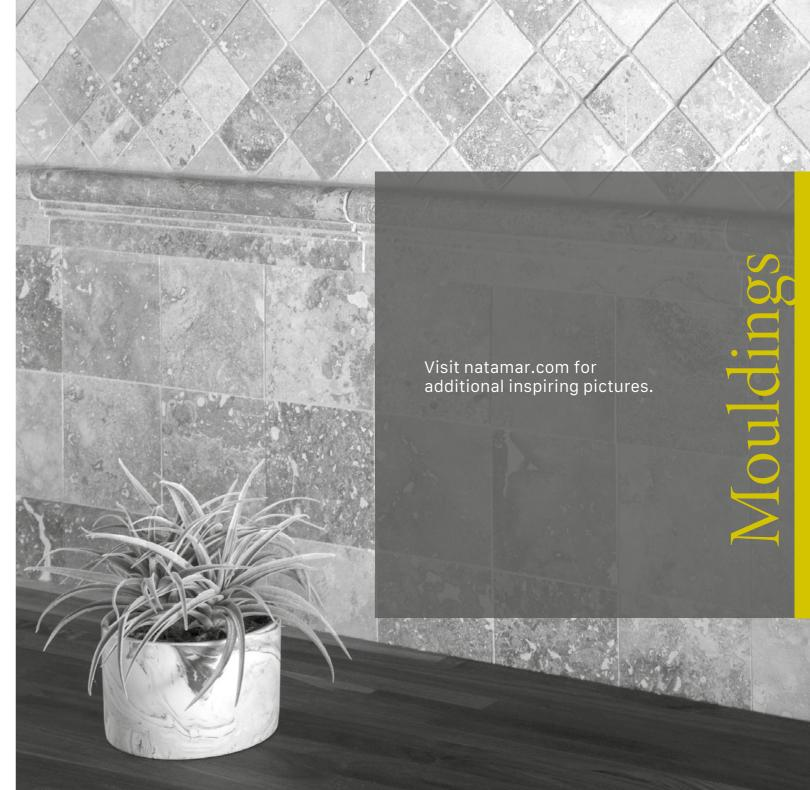


Afyon Grey Marble Split Face, Tile



Arabescato Marble Split Face, Tile







Floor Bullnose Lycos Cream
• 3" x 1/2" x 12" • 7.6 x 1.2 x 30.5 cm



Small Bullnose Lycos Cream • 5/8" x 3/4" x 12" • 1.5 x 2 x 30,5 cm



Bullnose Coffee Philippus • 3/4" x 1" x 12" • 2 x 2.5 x 30.5 cm



Ogee Coffee Philippus • 2" x 3/4" x 12" • 5 x 2 x 30.5 cm



Double Ogee Apollon Gold • 2 1/2" x 1 3/8" x 12" • 6.4 x 3.5 x 30.5 cm



Crown Hiera Classico 2" x 1" x 12" • 5 x 2.5 x 30.5 cm



Corona Lycos Cream 2 3/8" x 1 1/2" x 12" • 6 x 4 x 30.5 cm



Centered Bullnose Crema Botticino 13/4" x 11/8" x 12" • 4.5 x 3 x 30.5 cm



Chair Rail Hiera Classico 2" x 3/4" x 12" • 5 x 2 x 30.5 cm



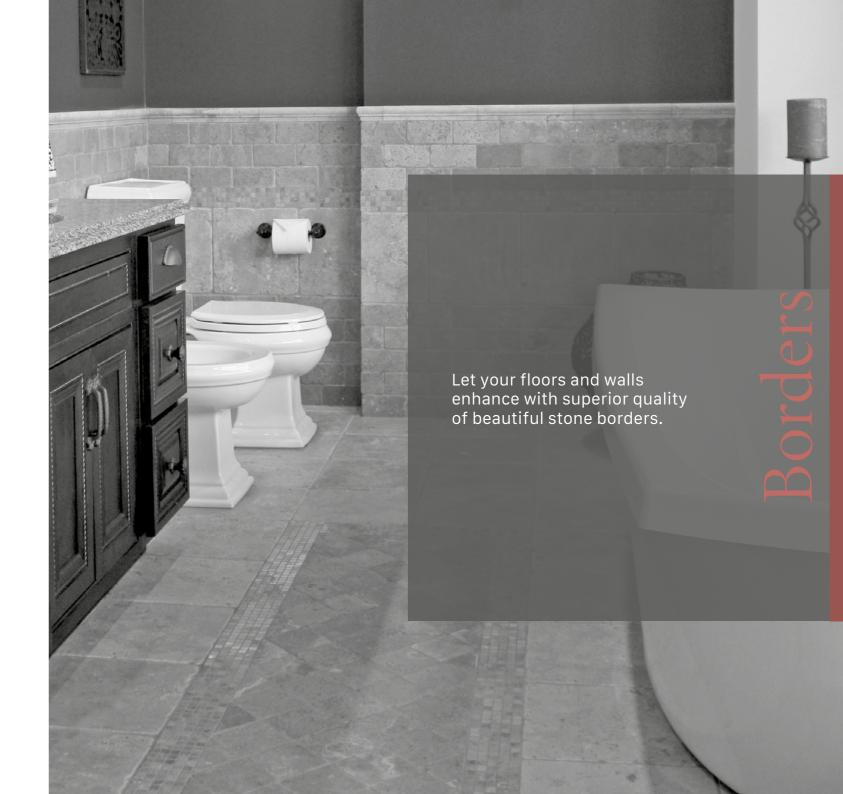
Cove Base Lycos Cream 2 3/4" x 3/4" x 12" • 7 x 2 x 30.5 cm



V-Cap Hiera Classico 2" x 2" x 6"• 5 x 5 x 15 cm

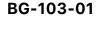


Corner Shelf Lycos Cream 8" x 8" x 5/8" • 20 x 20 x 1,5 cm





Classic - Gold Travertine 2 3/4"x12" - 7x30.5cm





Classic - Gold Travertine 4 3/4"x12" - 10.8x30.5cm

BG-104-02



Classic - Noche Travertine 3"x12" - 7.3x30.5 cm

BG-116-01

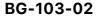


Classic - Gold Travertine 2 3/4"x12" - 7x30.5cm

BG-122-01



Classic - Noche Travertine 2 3/4"x12" - 7x30.5cm





Classic - Noche Travertine 4 3/4"x12" - 10.8x30.5cm

BG-104-03



Classic - Gold Travertine 2 3/4"x12" - 7x30.5cm

BG-121-03



Classic - Noche Travertine 2 3/4"x12" - 7x30.5cm

BG-122-02



Classic - Noche Travertine 4"x12" - 10x30.5 cm

BG-124-02



Classic - Noche - Gold Travertine Toros Black 5 1/2"x8 1/4" - 14x21 cm

BM-211-01



Classic - Gold Travertine 6"x12" - 15.2x30.5cm

BM-216-01



Noche Travertine - Toros Black 2 7/8"x12 1/2" 7.3x32

BM-221-01



Classic - Gold Travertine 4 3/4"x12" - 10.8x30.5cm

BG-104-05



Classic - Noche Travertine 5"x16" - 12.7x40.5cm

BM-215-01



Classic - Noche Travertine - Toros Black 6"x12" - 15.2x30.5cm


BM-220-01



Classic Travertine - Gold Travertine Burdur Brown3"x12" - 7.6x30.5 cm



BM-222-01





Classic Travertine - Toros Black 3"x12" - 7.5x30.5 cm **BM-223-01**



Classic - Noche Travertine 2"x11 3/4" - 5.1x29.7cm **BM-227-01**



Classic - Noche Travertine - Wallnut 3"x12" - 7.6x30.5cm **BM-230-01**



Classic - Noche - Gold Travertine 2 7/8"x11 3/4" - 7.3x29.7cm **BM-226-01**



Classic - Noche Travertine Toros Black 3 1/2"x10 5/8" - 9x27cm **BM-228-01**





Tumbled, Medallion DM-36x48-A-3



Tumbled, Medallion **DM-36x48-C-3**



Tumbled, Medallion **DM-32X48-A2**



Tumbled, Medallion DG-36-RD-P-1



Tumbled, Medallion **DM-24-RD-D-2**



Tumbled, Medallion **DG-24-RD-A**



Tumbled, Medallion **DG-36-RD-E-1**



Tumbled, Medallion DM-24-RD-B




Tumbled, Medallion DG-24-RD-B



Tumbled, Medallion **DM-48-SQ-E-1**



Tumbled, Medallion **DM-402-01**



Tumbled, Medallion DM-48-SQ-B-2



Tumbled, Medallion **DM-48-SQ-A-5**



Tumbled, Medallion DM-48-SQ-L



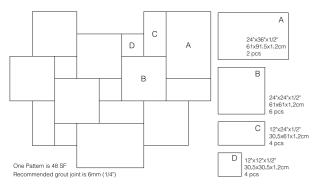
Tumbled, Medallion **DM-403-01**



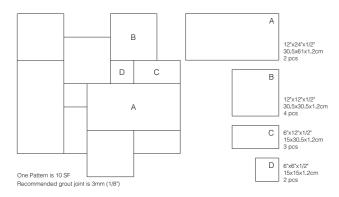
Tumbled, Medallion DM-42x72-A-1

Laying Patterns

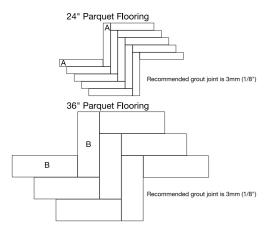
GIGA FRANCO



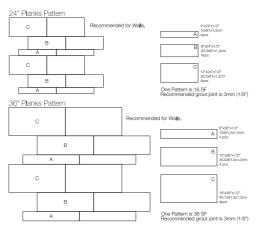
MINIMA ACERA



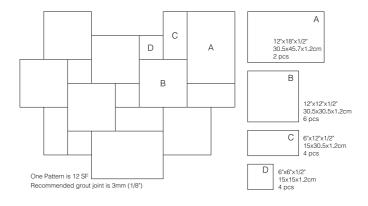
PARQUET FLOORING



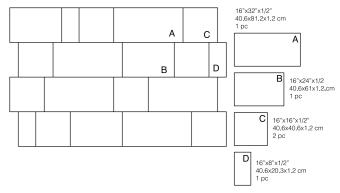
PLANKS PATTERN



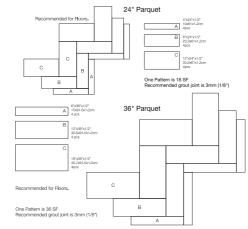
PARVA FRENCH



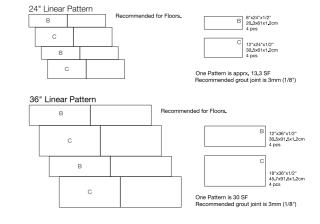
VARIO LINEA



PARQUET PATTERN



LINEAR PATTERN





The Region's Tightest and Most Solid Travertines

Factory 1 : Yassihuyuk Mh. 56 Sk. No:13, Sanayi Alani, Acipayam, Denizli, Turkiye 20800

Phone : +90 258 5644701 - Fax: +90 258 5644710

Factory 2 : Gürleyik Mh. Gürleyik Sk. No:4029, Honaz, Denizli, Turkiye 20330

E-mail : info@natamar.com - Web: www.natamar.com